# **Stellenbosch University Retirement Fund (SURF)**

# Aggressive Absolute Return Factsheet March 2021

Period ending: 31 March 2021
Portfolio size (R'million): 268.2

Portfolio Objective:

Primary Objective: The primary investment objective of the SURF

Aggressive Absolute Return Portfolio is to deliver a real return of 6% p.a. net of fees over

three year measurement periods.

**Secondary Objective:** The secondary investment objective of the

SURF Aggressive Absolute Return Portfolio is to avoid a capital loss over any rolling 24-month period and to minimise the maximum drawdown over any rolling 12-month period to -10%.

Risk Profile: Moderate Aggressive

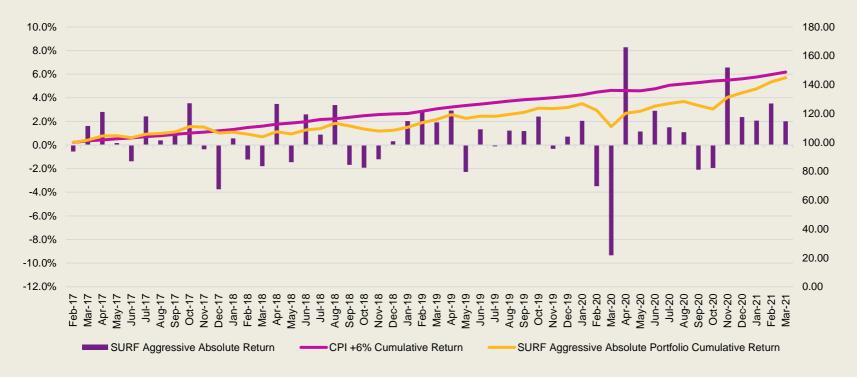
#### Performance per annum

The table below shows the performance of the SURF Aggressive Absolute Return Portfolio, net of fees, over various measured periods ended 31 March 2021, compared to the inflation target.

	SURF Aggressive Absolute Return	Inflation +6% p.a.				
3 months	7.8%	3.2%				
6 months	15.3%	5.1%				
1 year	30.5%	9.4%				
3 years	11.7%	10.2%				
4 years, 2 months	9.1%	10.4%				

#### **Cumulative Performance**

The chart below shows the monthly performance of the SURF Aggressive Absolute Return Portfolio (net of fees). It also shows the cumulative net performance of the SURF Aggressive Absolute Return Portfolio relative to the CPI + 6.0% p.a. investment objective on the right-hand axis.



## **Risk Statistics**

The table below sets out some key risk statistics for the SURF Aggressive Absolute Return Portfolio relative to the inflation investment objective for the period since inception (February 2017) to 31 March 2021.

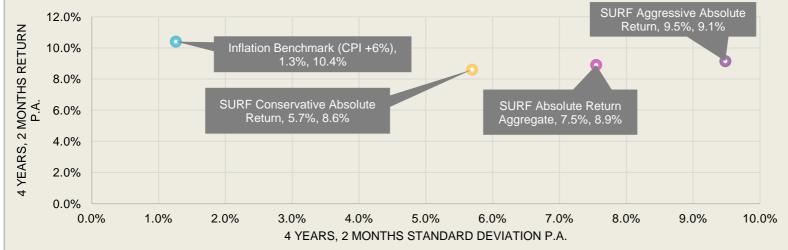
Portfolio	Return achieved	Active return <sup>1</sup>	Standard deviation <sup>2</sup>	Downside risk <sup>3</sup>	Tracking error <sup>4</sup>	Sortino ratio <sup>5</sup>	Information ratio <sup>6</sup>	Beta <sup>7</sup>	Drawdown <sup>8</sup>	Active Drawdown <sup>9</sup>
SURF Aggresssive Absolute Return (4 years, 2 months)	9.1%	-1.3%	9.5%	10.1%	9.8%	0.9	-0.1	-143.4%	-12.5%	-21.8%
Inflation Benchmark (CPI +6%) (4 years, 2 months)	10.4%		1.3%							

## Notes

- 1. Active return is a measure of the actual return realised in excess of the benchmark return
- 2. Variation of return (standard deviation) is a measure of how widely the return is dispersed the lower this measure, the less risk. This measure has been annualised.
- 3. Downside risk measures the dispersion of return below a minimum return (zero) the lower this measure, the less risk of realising a negative return.
- 4. The "tracking error" measures how much the return of the actual portfolio differs from the benchmark.
- 5. Sortino ratio measures the excess return above a minimum accepted return (taken to be zero) divided by the downside risk it therefore measures the extra return generated per unit of risk of realising a return below zero.
- 6. The "information ratio" measures the extent to which the actual portfolio has outperformed the benchmark divided by the "tracking error" it is therefore a measure of the extra return generated per unit of relative risk. An information ratio net of fees of 0.25 and higher is regarded as good.
- 7. Beta is a measure of the volatility, or systematic risk, of a portfolio relative to the benchmark.
- 8. The drawdown is the peak-to-trough decline of returns over a specific period.
- 9. Active drawdown is the peak-to-trough decline of the active returns (relative to the benchmark) over a specific period.

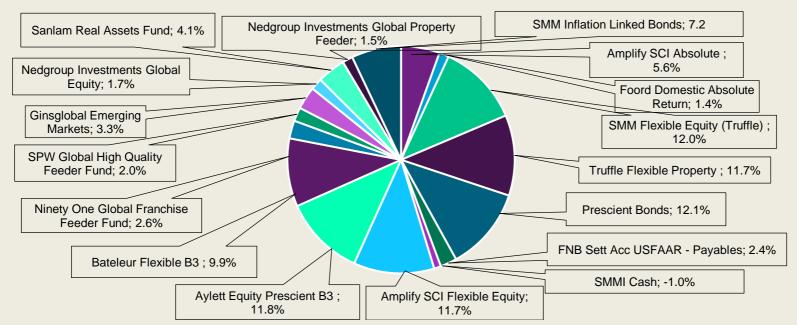
#### Risk and Return Analysis

The chart below compares the risk (as measured by the standard deviation) and return characteristics of the portfolios and benchmarks over the period since inception ended 31 March 2021. The SURF Absolute Return Aggregate is a 50:50 split between the SURF Conservative and Aggressive Absolute Return portfolios.



#### **Manager Allocation**

The chart below shows the manager allocation and asset classes (shown in brackets) of the SURF Aggressive Absolute Return Portfolio as at 31 March 2021.



## **Asset Allocation**

The chart below shows the actual asset allocation of the SURF Aggressive Absolute Return Portfolio as at 31 December 2020 and 31 March 2021 .



## **Total Expense Ratio (TER)**

The estimated TER for the SURF Aggressive Absolute Return Portfolio is 0.88% p.a. for the one year ended 31 March 2021.

The TER is an annualised value (typically measured over a rolling three year period or since inception and expressed as %) and expenses included in the TER are:

- 1. Annual asset management fees;
- 2. Asset manager performance fees (if any);
- 3. Bank charges;
- 4. Audit fees;
- 5. Taxes (eg VAT);
- 6. Custodian and trustee fees;
- 7. Costs related to scrip lending (if any).

# Disclaimer

This report contains confidential and proprietary information of Willis Towers Watson, and is intended for the exclusive use of the Trustees of SURF. This report, and any opinions on or ratings of investment products it contains, may not be modified, sold or otherwise provided, in whole or in part, to any other person or entity without Willis Towers Watson's prior written permission.

Information on investment management firms contained herein has been obtained from the firms themselves and other sources. While this information is believed to be reliable, no representations or warranties are made as to the accuracy of the information presented, and no responsibility or liability, including for consequential or incidental damages, can be accepted for any error, omission or inaccuracy in this report or related materials.

Opinions on or ratings of investment products contained herein are not intended to convey any guarantees as to the future investment performance of

these products. In addition, past performance cannot be relied on as a guide to future performance.

Towers Watson (Pty) Ltd is an authorised financial services provider.