Universiteit van Stellenbosch Aftreedefonds (USAF)

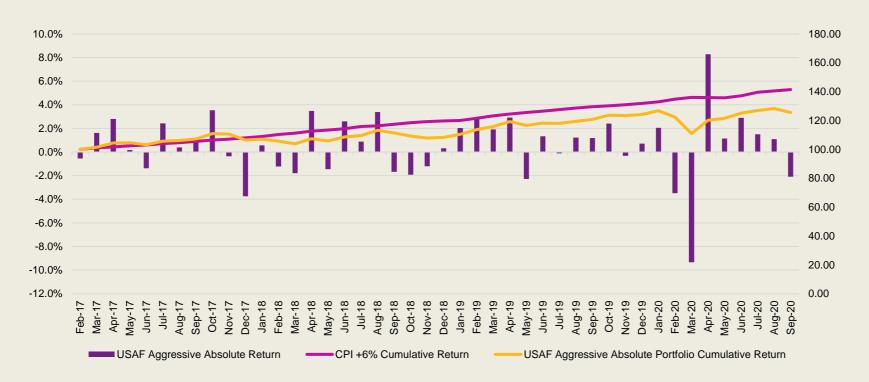
Aggressive Absolute Return Factsheet September 2020

Period ending:	30 September 2020			
Portfolio size (R'million	i): 216.4	Performance per a	innum	
Portfolio Objective: Primary Objective:	The primary investment objective of the USAF Aggressive Absolute Return Portfolio is to deliver a real return of 6% p.a. net of fees over three year measurement periods.	Return Portfolio, ne	•	f the USAF Aggressive Ab measured periods ended 3 n target.
Secondary Objective:	The secondary investment objective of the USAF		USAF Aggressive Absolute Return	Inflation +6% p.a.
	Aggressive Absolute Return Portfolio is to avoid	3 months	0.5%	3.1%
	a capital loss over any rolling 24-month period	6 months	13.2%	4.0%
	and to minimise the maximum drawdown over any rolling 12-month period to -10%.	1 year	3.9%	9.2%
		3 years	5.4%	10.2%
		3 years, 8 months	6.3%	10.4%
Risk Profile:	Moderate Aggressive			

	USAF Aggressive Absolute Return	Inflation +6% p.a.
3 months	0.5%	3.1%
6 months	13.2%	4.0%
1 year	3.9%	9.2%
3 years	5.4%	10.2%
3 years, 8 months	6.3%	10.4%

Cumulative Performance

The chart below shows the monthly performance of the USAF Aggressive Absolute Return Portfolio (net of fees). It also shows the cumulative net performance of the USAF Aggressive Absolute Return Portfolio relative to the CPI + 6.0% p.a. investment objective on the right-hand axis.



Risk Statistics

The table below sets out some key risk statistics for the USAF Aggressive Absolute Return Portfolio relative to the inflation investment objective for the period since inception (February 2017) to 30 September 2020.

	achieved return deviation ² risk ³ error ⁴ ratio ⁵ ratio ⁵	Drawuowii
USAF Aggresssive Absolute Return (3 years, 8 months) 6.3% -4.1% 9.3% 10.3% 9.7% 0.6 -0.4 -141.3% -12.5	Return (3 years, 8 months) 6.3% -4.1% 9.3% 10.3% 9.7% 0.6 -0.4 -141.3% -12.5	-21.8%
Inflation Benchmark (CPI +6%) (3 years, 8 months) 10.4% 1.3%	5%) (3 years, 8 months) 10.4% 1.3%	

Notes

. Actual return should not be capitalised.

2. Variation of return (standard deviation) is a measure of how widely the return is dispersed - the lower this measure, the less risk. This measure has been annualised.

3. Downside risk measures the dispersion of return below a minimum return (zero) - the lower this measure, the less risk of realising a negative return.

4. The "tracking error" measures how much the return of the actual portfolio differs from the benchmark.

5. Sortino ratio measures the excess return above a minimum accepted return (taken to be zero) divided by the downside risk - it therefore measures the extra return generated per unit of risk of realising a return below zero.

6. The "information ratio" measures the extent to which the actual portfolio has outperformed the benchmark divided by the "tracking error" - it is therefore a measure of the extra return generated per unit of relative risk. An information ratio net of fees of 0.25 and higher is regarded as good.

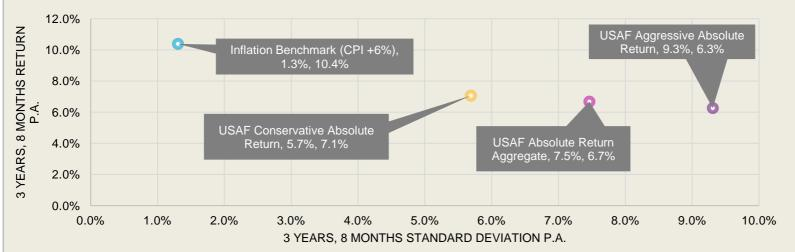
7. Beta is a measure of the volatility, or systematic risk, of a portfolio relative to the benchmark.

8. The drawdown is the peak-to-trough decline of returns over a specific period.

9. Active drawdown is the peak-to-trough decline of the active returns (relative to the benchmark) over a specific period.

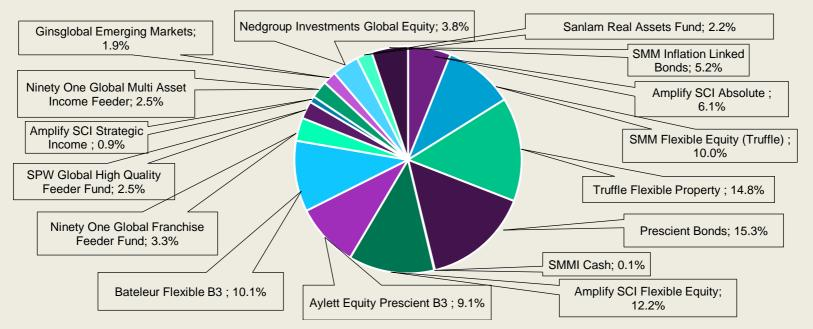
Risk and Return Analysis

The chart below compares the risk (as measured by the standard deviation) and return characteristics of the portfolios and benchmarks over the period since inception ended 30 September 2020. The USAF Absolute Return Aggregate is a 50:50 split between the USAF Conservative and Aggressive Absolute Return portfolios.



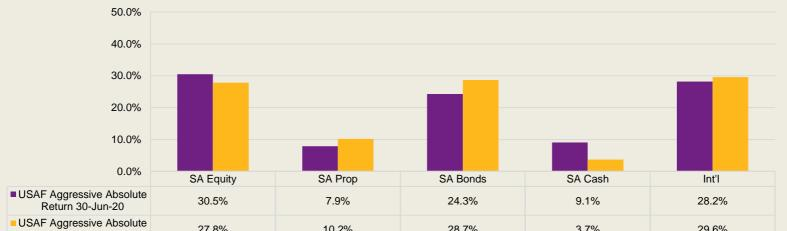
Manager Allocation

The chart below shows the manager allocation and asset classes (shown in brackets) of the USAF Aggressive Absolute Return Portfolio as at 30 September 2020.



Asset Allocation

The chart below shows the actual asset allocation of the USAF Aggressive Absolute Return Portfolio as at 30 June 2020 and 30 September 2020 .



otal Expense Ratio (TER)					
actimated TED for the USA		to Doturn Dortfolio io 0.990) no for the one was	ar and ad 20 Contambar 20	20
e estimated TER for the USAF	- Aggressive Absolut	te Return Portiolio is 0.88%	% p.a. for the one yea	ar ended 30 September 20	20.

The TER is an annualised value (typically measured over a rolling three year period or since inception and expressed as %) and expenses included in the TER are:

- 1. Annual asset management fees;
- 2. Asset manager performance fees (if any);
- 3. Bank charges;
- 4. Audit fees;
- 5. Taxes (eg VAT);
- 6. Custodian and trustee fees;
- 7. Costs related to scrip lending (if any).

This report contains confidential and proprietary information of Willis Towers Watson, and is intended for the exclusive use of the Trustees of USAF. This report, and any opinions on or ratings of investment products it contains, may not be modified, sold or otherwise provided, in whole or in part, to any other person or entity without Willis Towers Watson's prior written permission.

This report is based on information available to Willis Towers Watson at the date of this material and takes no account of subsequent developments after that date. In preparing this report we have relied upon data supplied to us by third parties. Whilst reasonable care has been taken to gauge the reliability of this data, we provide no guarantee as to the accuracy or completeness of this data and Willis Towers Watson and its affiliates and their respective directors, officers and employees accept no responsibility and will not be liable for any errors or misrepresentations in the data made by any third party.

Towers Watson (Pty) Ltd is an authorised financial services provider.